


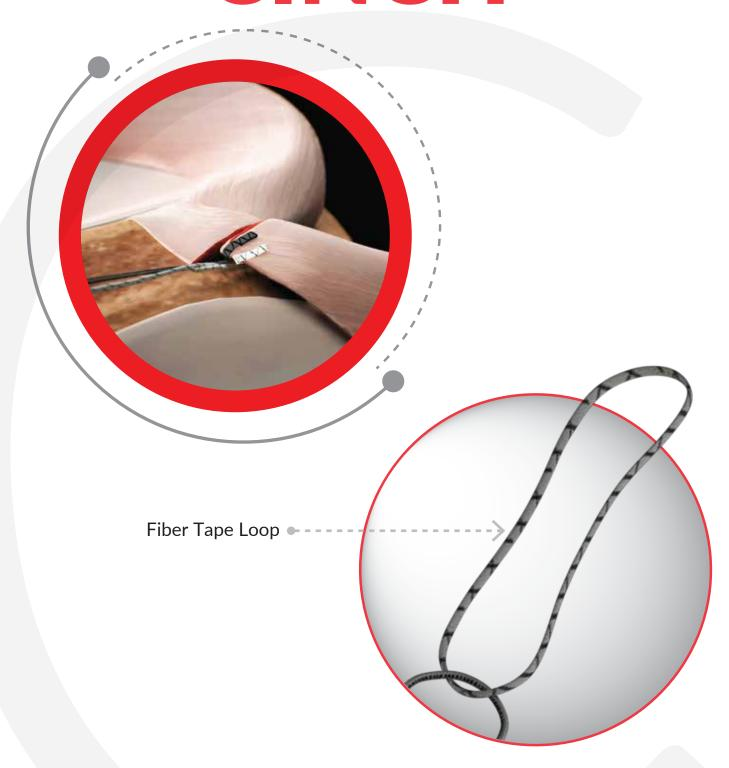


T-BUTTON R®

PEEK MENISCUS ROOT REPAIR IMPLANT



CINCH



• Fiber Tape construct:

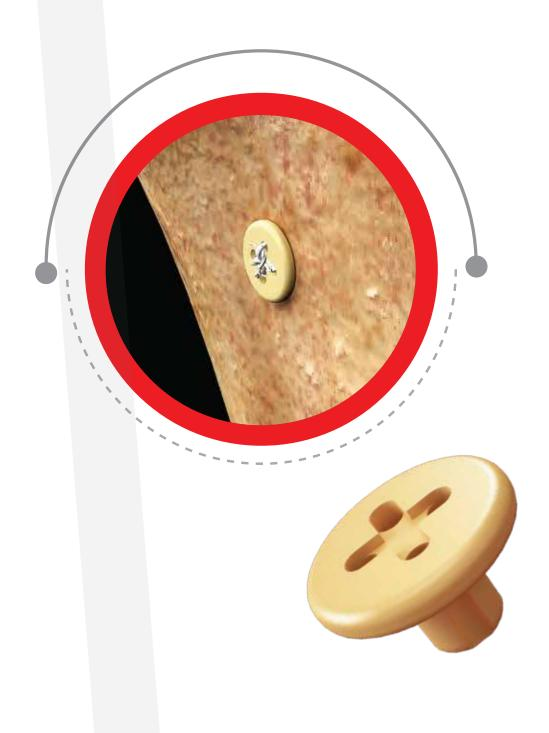
1.5mm width.

Provides larger surface area for a cinch knot.

SLIDE Thread-in-Thread • configuration Secure with a sliding knot.

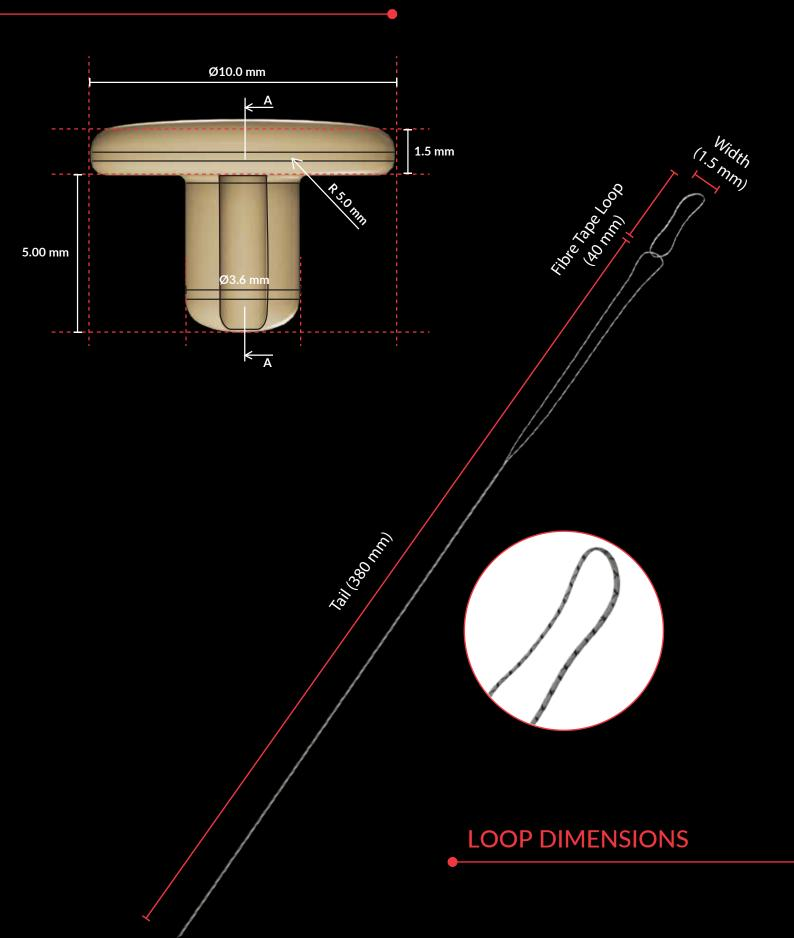
- Freedom to re-tension the fixation.
- 2 distinct colored loops for easy identification/differentiation during knotting.

TIE



- PEEK Construct of button offers Radiolucency.
- Stub provides additional stability.

T-BUTTON R DIMENSIONS








Also available

T-Button®

ADJUSTABLE LOOP UHMWPE SUTURE PEEK BUTTON



T-Button A (Closed)



T-Button S (Open)



Free Adjustable Loop



Adequate pull-out strength*
Minimal MICRO motion*

Freedom to use thicker grafts for solid fixation





To know more scan through your camera

Healthium Medtech Ltd.